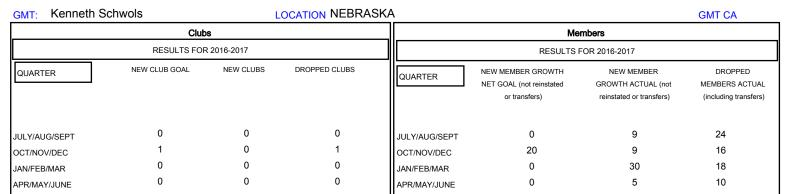
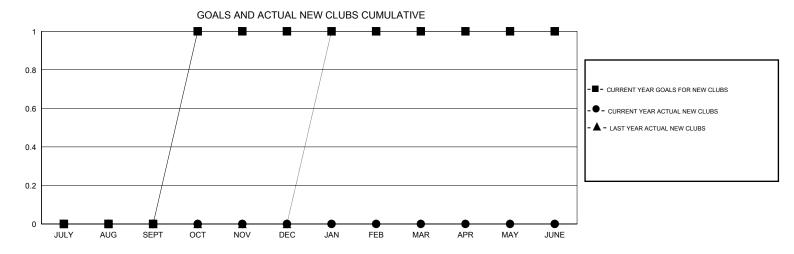


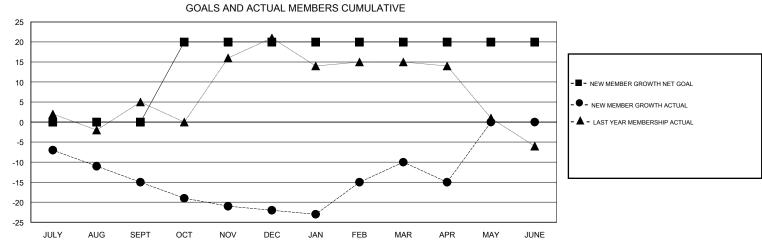
MONTHLY MEMBERSHIP PROGRESS REPORT

District 38 L

Results as of: 4/30/2017







DROPPED CLUBS: 1 DROPPED MEMBERS		20 CLUBS OF 40 ADDED 1 OR MORE NEW MEMBERS	GENDER DISTRIBU MALE FEMALE	UTION 673 (74.20%) 234 (25.80%)	
DECEASED	8	CLICK HERE FOR CUMULATIVE MEMBERSHIP DATA	TOTAL FAMILY UNIT MEMBERS		214
CLUB CANCELLED	4		FAMILY MEMBERS PAYING HALF DUES		110
OTHER	56				
TOTAL	68				